
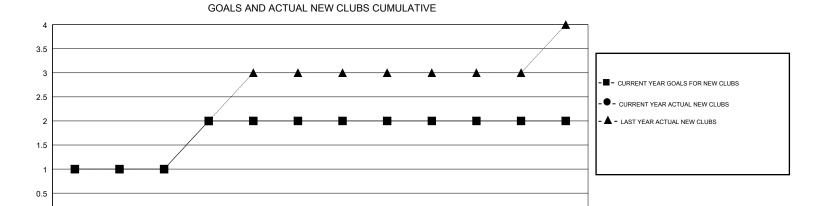


MONTHLY MEMBERSHIP PROGRESS REPORT

District 2 E2

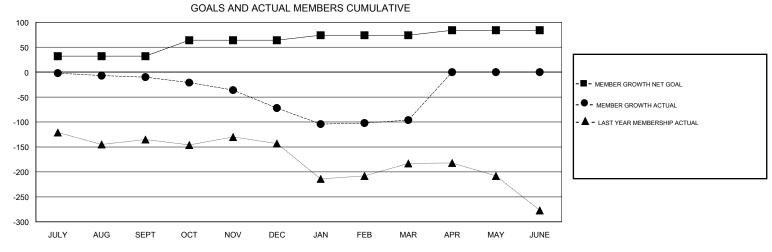
Results as of: 03/31/2019





MAR

JUNE



DROPPED CLUBS: 1		39 CLUBS OF 71 ADDED 1 OR MORE NEW MEMBERS	GENDER DISTRIBUTION MALE 1,250 (63.81%) FEMALE 709 (36.19%)	
DROPPED MEMBERS			Women Percentage Fiscal Year Goal: 40%	
DECEASED	17	CLICK HERE FOR CUMULATIVE MEMBERSHIP DATA	TOTAL FAMILY UNIT MEMBERS	282
CLUB CANCELLED	0		FAMILY MEMBERS PAYING HALF DUES	4.40
OTHER	182			142
TOTAL	199			

JULY

AUG

SEPT

OCT